the **precision** benchmark

aW A 傦 ð 0 \bigcirc 0 \sim Clamping System

Modular zero point Clamping System



Carl Hirschmann GmbH

Precision as Passion

Highest precision is the distinctive trademark of our clamping systems. With great passion and deep special know how we develop and manufacture trendsetting products for your ambitious requirements – since decades and with increasing enthusiasm. As leading manufacturer in clamping technology for EDM, milling, turning and measuring machines as well as for machining centers we convince with competence in solutions and innovative conceptional results. We are the system provider with perfected engineering for clamping projects.

Carl Hirschmann – the precision benchmark

Our Clamping System 9000 allows exact positioning of fixtures and workpieces on all metal-cutting machines, machining centers, measuring machines and sinking EDM. Already our standard assortment covers a wide range. For your specific requirements we design and produce individual configurated palletizing and clamping systems up to assembling in the metal-cutting machine. The tight cooperation with the customer guarantees perfect results even for complex challenges.

Take benefit of our full service out of one source. Our Clamping System 9000 offers you unbeatable advantages on global market.



Contents

Contents, operation, quality, warranty	3
Applications, benefit	4
Clamper overview	5
Application instructions	6-7
On desk clamper Ø 129 mm	8-9
Integrable clamper Ø 129 mm	10-11
Clamping base	12
Spacer	13
Compact clamper Ø 90 mm	14-15
Clamper accessories	16-17
Journals	18
Pallets	19
Self-centering vice	20-21
Customer solutions	22
Overview clamping systems	23

Operation

Most tools are supplied together with an operating guide. Correct operation cannot be ensured and danger to personnel and machine cannot be excluded unless these operating instructions or information given in this catalogue are observed.

Precision

The individual tool planes incorporate a hardened and precision ground Zero Point centering or compensating journal and separate Z- supports. This assures accurate positioning of each fixture with repetitive accuracy.

Service and Maintenance

Since the Clamping System is subject to chemical and physical influences, maintenance and service has to be performed with special care.

Technical Modification

All products shown in this catalogue are subject to ongoing improvements and developments; we reserve the right to make modifications without notice.

Quality according to ISO 9001 and EN 9100

All products of Carl Hirschmann GmbH are manufactured using the latest production methods. All products are submitted for ISO 9001 and EN 9100 (aero and space industry standard) quality assurance.

Warranty

We provide a 12 month warranty for all clamping system parts starting from the invoice date, and assuming correct use and maintenance as specified has been observed.

The warranty is restricted to replacement or repair, free of charge, of any defective parts. Claims arising from improper use or handling shall not be considered. Warranty claims must be submitted in writing.

Registered trademark

Viton® is a registered trademark of DuPont Performance Elastomers.

Modular zero point clamping system

Applications

Fast, precise clamping and referencing of fixtures and components on all metal cutting machine tools, machining centers, EDM machines and measuring equipment.

Your benefit

Higher productive machining time by full-time parallel setup of fixtures and workpiece blanks on universal, even automatically exchangeable pallets and holders.

Our strengths

Decades of experience in innovative and practical clamping technology and customized solutions "Made by Carl Hirschmann / Germany".



Clamper overview

Clampers are available as built-on or built-in version with diameter 90 (3,54') and 129 mm (5,08'). Built-on clampers are fixed to machine table with clamping jaws. Built-in clampers are integrated in machine table or in clamping plates.







Two-fold clamping base


On desk clamper

Integratable clamper

Single clamping / multiple clamping

Clampers can be used as single ones or in modular groups with two or more clampers for larger workpieces and higher clamping forces.

- For single clamping we recommend built-on clamper H9001PI4K or built-in clamper H9003PI4K with indexing slots for XY positioning of pallets or work pieces.
- For double or multiple clamping built-on clampers (H9001PI0K, H9001PI4K) can be used as well as built-in clampers (H9003PI0K, H9003PI4K) with or without indexing slots. XY positioning of the pallet or work piece by second clamper.



Single clamping application



Double clamping application

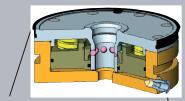


Double clamp fixture with clamping plate

Process safety and reliability

Automated systems demand high process safety. Clamping systems must be sealed against penetration of dirt and swarf and reliable work and monitoring of clamping function must be guaranteed.

- A peripheral seal and sealing air reliably prevent penetration of dirt and swarf.
- Machine control system ensures check of clamping function by pressure control of sealing air.



Circular seal

Connection for cleaning air

Application instructions

Clamper / clamper journal arrangement

The modular layout of one or more clampers permits full flexible use of the machine tool. Small to large workpieces, fixtures and pallets can be easily configured for maximum use of the machine table.

• Is only one clamper (H900xxx4K) used (single clamping), the X- and Y- positioning of the workpieces and pallets is accomplished by using one Centering Journal H9030.1K and two dowel pins.

• Are two (double clamping) or more clampers (multiclamping) (H900xxx0K or H900xxx4K) used, one Centering Journal H9030.1K has to be used at the position of the reference clamper and one Compensating Journal H9031.1K at the second clamper. For all additional clampers Clamping Journals H9032.1K have to be inserted.

Uses		
For: HSM-, horizontal and vertical milling-, turning-, boring-, EDM-, measuring etc.	For clamping of work pieces, fixtures and pallets with minimum square or diameter ≥ 135mm (5,32') Height h: ≥ 25 mm (1.0') Flatness: ≤ 0.02 mm (0.0001') on 200 x200 mm (7.9') Max. axial load: ≤ 1000 kg.(2200 lb)/per clamper	↓ h ↑ ↓ 0,02 日

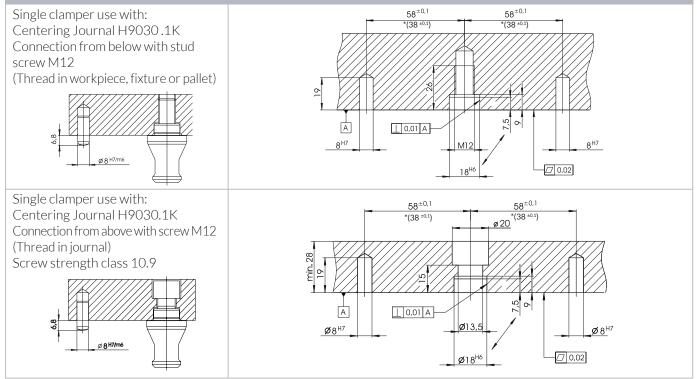
Clamper arrangement (examples)

Zero Point center distance: (D) Minimum: D=135 mm (5.315") Standards: D=150 mm (5.905") D=200 mm (7.874") D=250 mm (9.842")				
Used clamper(s)	H900xxx4K	H900xxx0K	H900xxx0K	H900xxx0K
(• reference point clamper)		H900xxx4K	H900xxx4K	H900xxx4K

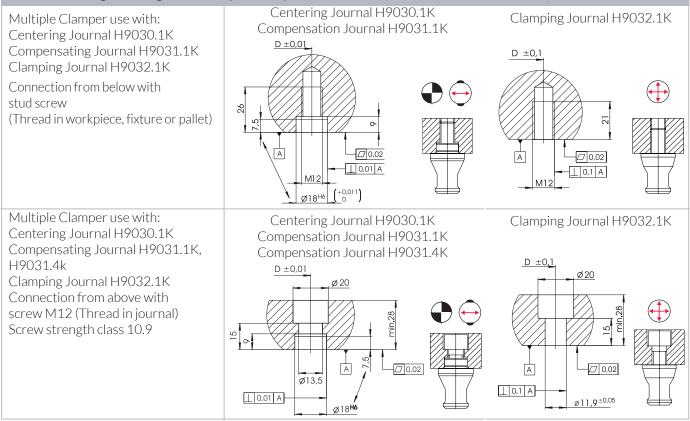
Journal (clamping stud) requirements (type and number of journals for workpieces, fixtures and pallets)

Journal centerline distance Tolerance of D dimension ± 0.01 mm (•= reference point = centering journal H9030.1K position)	•			
Centering Journal H9030.1K (X, Y center position)	1	1	1	1
Compensating Journal H9031.1K or H9031.4 (Y - position)	_	1	1	1
Clamping Journal H9032.1K (non-positioning)	_	_	2	4
Dowel Pin ø 8m6 x 25 DIN EN 28734	2	_	_	_





Manufacturing drawings for multiple clamper use (Centering, Compensation and Clamping Journal)



Pneumatic clamper

Series H9001.. / H9003.. - outer diameter 129 mm (5.08')

The clampers are designed as modular on desk clamper (H9001xxxK) or integratable clamper (H9003xxxK). On desk clampers can be mounted onto the machine table with toe clamps (H9040). Integratable clampers can be integrated into the machine table of the machine tool, into base plates or in tomb stones.

The clamping force is provided by spring pressure. Pneumatic clampers (H9001Pxx series) open via pneumatic pressure (6 bar). Hydraulic clampers (H9001H xx series) have heavier springs and require a hydraulic pressure (20 – 50 bar) to open. The hydraulic series are only provided with Viton® seals.

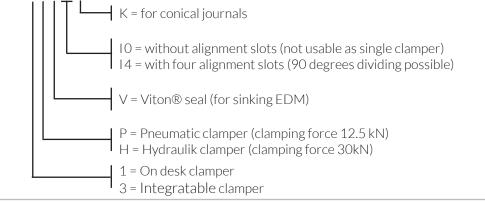
Two types of clamper configurations are available, one without radial alignment slots (H900xxxOK) and one with 4 precision radial alignment slots (H900xxx4K). Clampers without slots are used when two or more clampers are used to clamp a pallet or a workpiece. Clampers with 4 slots can be used individually for both single workpieces or together for larger pallets. Clamper with 4 slots can be used to index a workpiece or pallet every 90°.

Characteristics

- Used for HSM- milling- turning- EDM Measuring machines, etc
- Repetitive accuracy ≤ 0.005 mm (0.0002')
- 1000 kg (2,800 lbs) axial load and up to 30000N clamping force per clamper
- Clamps via springs, opens via pneumatic or hydraulic pressure
- Uses replaceable seals and air blow to protect against cooling agents
- Integrated X-, Y- and Z-referencing
- Anti-vibration

Ordering code for clamper

H9001PVI4K = Pneumatic modular single clamper with Viton® seals and four alignment slots

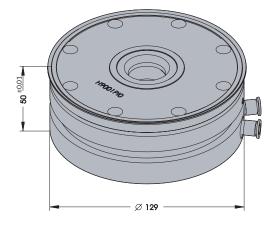






On desk clamper

Series H9001.. - outer diameter 129 mm (5.08')



H9001PI0K Pneumatic Clamper

H9001PVI0K Pneumatic Clamper

Same as H 9001PIOK but with $\mathsf{Viton} \ensuremath{\mathbb{R}}$ seals for sink EDM-machines.

H9001HI0K Hydraulic Clamper

Same as H 9001PVIOK but requires hydraulic pressure for opening.

Clamping force (by springs)30000 N (6,750 lbs)Hydraulic pressure for openingmin. 20 - max. 50 bar

H9001PI4K Pneumatic Clamper

With 4 radial slots for 90° indexing. Single or multiple use with NBR seals

Clamping force (by springs)1Repetitive accuracy≤ 0Pneumatic pressure for openingMax. axial load / clamper

12500 N (2,800 lbs) ≤ 0.005 mm (.00019") 6 bar (87 psi.) 1000 kg (2,200 lbs)

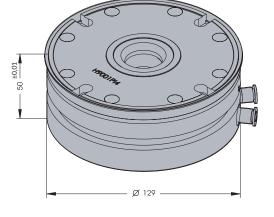
H90001PVI4K Pneumatic Clamper

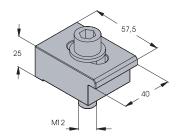
Same as H 9001PI4K but with Viton $\ensuremath{\mathbb{R}}$ seals for sink EDM machines

H9001HI4K Hydraulic Clamper

Same as H 9001PVI4K but requires hydraulic pressure for opening.

Clamping force (by springs) Hydraulic pressure for opening 30000 N (6,750 lbs) min. 20 – max. 50 bar





H 9040 Toe Clamp Set (4 pcs)

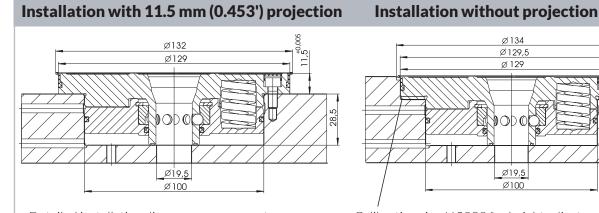
Toe clamps including M12x45 screws for mounting the H 9001 series clampers to the machine table.

Integratable clamper Series H9003.. - outer diameter 129 mm (5.08')

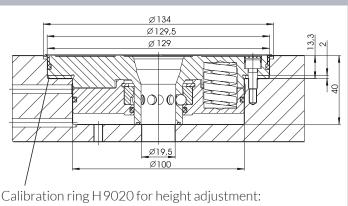
The H9003xxK series clampers come ready to be integrated into devices like pallet bases, tombstones, machine tool tables, etc. They can be mounted with the clamping surface projected above or even with the device surface. When provided with Viton® seals, the clamper series H 9003PVIxK can be used for single or multiple clamping of workpieces in sink EDM applications.

The H9003PxK series are actuated in the same manner as the H9001xK clampers. The pallet bases, tombstones, machine tool tables etc. must be constructed with the necessary pneumatic or hydraulic lines and connections.

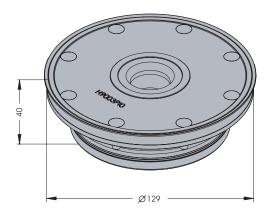
Common characteristics and ordering code see page 8.



Detailed installation diagram upon request.







9

H9003PI0K Pneumatic Integratable Clamper

Without radial slots for multiple use only With NBR seals Clamping force (by springs) 12500 N (2.800 lbs)

Repetitive accuracy	≤ 0.005 mm (.00019")
Pneumatic pressure for opening	6 bar (87 psi)
Max. axial load	1000 kg (2,200 lbs)

H9003PVI0K Pneumatic Integratable Clamper

Same as H 9003PIOK but with Viton® seals for sink EDM machines

H9003HI0K Hydraulic Integrable Clamper

Same as H 9003PVIOK but requires hydraulic pressure for opening

Clamping force (by springs) Hydraulic pressure for opening

30000 N (6,750 lbs) min. 20 - max. 50 bar

H9003PI4K Pneumatic Integratable Clamper

With 4 radial slots for 90° indexing Single or multiple use with NBR seals Clamping force (by springs) Repetitive accuracy Pneumatic pressure for opening Max. axial load

12500 N (2,800 lbs) ≤ 0.005 mm (.00019") 6 bar (87 psi.) 1000 kg (2,200 lbs)

H90003PVI4K Pneumatic Integratable Clamper

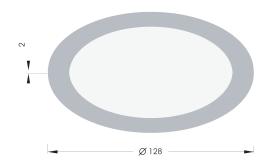
Same as H 9003PI4K but with Viton® seals for sink EDMmachines

H9003HI4K Hydraulic Integratable Clamper

Same as H 9003PVI4K but requires hydraulic pressure for opening.

Clamping force (by springs) Hydraulic pressure for opening

30000 N (6,750 lbs) min. 20 - max. 50 bar



Ø 129

H9020 Calibration ring

Used to calibrate the height of H 9003xxK integral clampers installed without projection

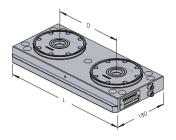


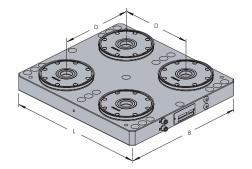
Clamping bases Material G-ALU340

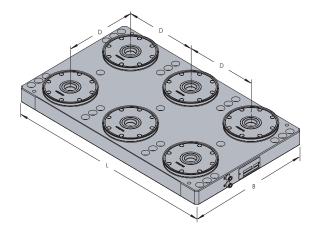
Carl Hirschmann offers standard clamping bases with two, four or six integrated clampers. The bases can be readily secured to a machine table by toe clamping or integral screws located above the table slots. Standard overall height of the bases is $50 \pm 0,025 \text{ mm} (1.97' \pm 0.001)$, the flatness of the outer Z-surfaces (\emptyset 126mm/4.96") is $\leq 0,02 \text{ mm} (0.00079")$. Standard clamper centerline distances are 200 and 250 mm. Other distances and configurations available upon request.

Characteristics

- Repetitive accuracy ≤0,005 mm (≤0.0002")
- 1000 kg (2200 lbs) axial load per clamper
- Clamping base height 50 ±0,025 mm (1.97' ±0.001)
- Flatness of the outer Z-surfaces (ø126mm/4.96") in assembled state is ≤0,02 mm (≤ 0.0008")







Other centerline distance available upon request.

- Clamps via springs, open via pneumatic pressure
- Reference surface to align the clamper base
- Integrated fastening holes for T-slots with 63, 100 and 125 mm (2.48/3.94/4.88") distance

H93P.20.20K Two position clamper base

With 2 pneumatic clampers H 9003PIOK

H93P.20.25K Two position clamper base

Same as H 93P.20.20K but with clamper centerlineDistance D250 mm (9.843')Dimensions (L x B)420 x 180 mm (16.53x7.09')

H93P.40.20K Four position clamper base

With 4 pneumatic clampers H 9003PIOK
Clamper centerline distance D200 mm (7.874')Dimensions (L x B) $390 \times 350 \text{ mm} (15.35 \times 13.78')$
Clamping force $(4 \times 12500 \text{ N}) 50000 \text{ N}$
Positioning accuracy $\leq 0.005 \text{ mm} (.00019'')$ Max. axial load/clamper $(4 \times 1000 \text{ kg}) 4000 \text{ kg} (8,8000 \text{ lbs})$

H93P.40.25K Four position clamper base

Same as H 93P.40.20K but with clamper centerlineDistance D250 mm (9.843')Dimensions (L x B)440 x 400 mm (17.33x15.75')

H93P.60.20K Six position clamper base

With 6 pneumatic clampers H 9003PI0K

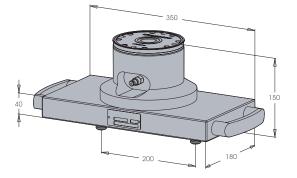
H93P.60.25K Six position clamper base

Same as H 93P.60.20K but with clamper centerlineDistance D250 mm (9.843')Dimensions (L x B)690 x 400 mm (27.17x15.75')

The clamper bases can be equipped optionally with pneumatic clampers H 9003PI4K (with 4 radial slots for 90° indexing).

Spacer Distance units

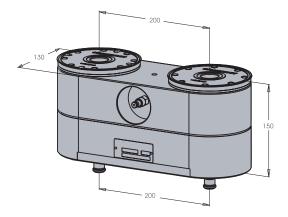
Spacers are distance units for raised clamping of workpieces. They are mainly used for horizontal or 5-axis machining.



H93P.14.20K-15 Spacer 1-fold

With pneumatic clamper H9003PI4K and two journals (H9030.1K and H9031.1K).

Positioning accuracy	≤ 0.005 mm (.00019")
Heigthening	150 mm (5.91')
Clamping journal distance	200 mm (7.874')
Clamping force	12500N
Pneumatic pressure for opening	6 bar (87 psi)
Max. axial load	1000 kg (2,200 lbs)



H93P.1014.20K-15 Spacer 2-fold

With two pneumatic clampers (1xH9003PI4K, 1xH9003PI0K) and two journals (H9030.1K and H9031.1K).

Positioning accuracy	≤ 0.005 mm (.00019")
Heigthening	150 mm (5.91')
Distance clamping journal/clamper	200 mm (7.874')
Clamping force	(2 x 12500 N) 25000N
Pneumatic pressure for opening	6 bar (87 psi)
Max. axial load/clamper (2 x 100	00 kg) 2000 kg (4,400 lbs)

Compact on desk and integratable clamper

Series H9001S.. / H9003S.. - outer diameter 90 mm (3.543')

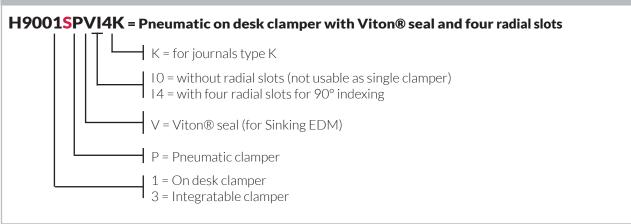
The clampers of the H900xSxxK series offers the same features as the standard series (see page 8) but the outer diameter is only 90 mm (3.543").

Characteristics

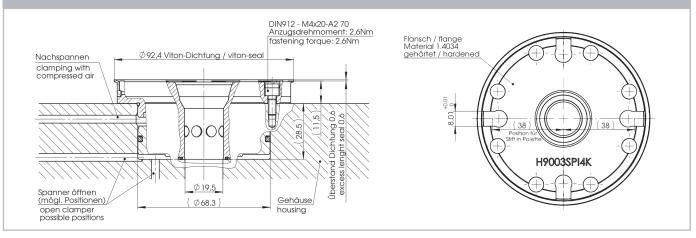
- Clamper diameter 90 mm (3.543")
- Repetitive accuracy ≤ 0,005 mm (.00019")
- 1000 kg (2.2 lbs) axial load per clamper
- Clamps via springs, open via pneumatic pressure
- Replaceable seals to protect against cooling agents
- Integrated X-, Y-, Z- references
- Anti-vibration

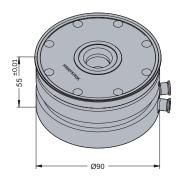


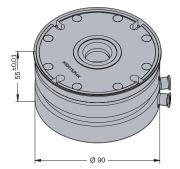
Ordering key

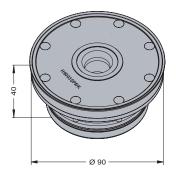


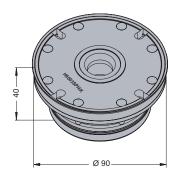
INSTALLATION H9003<mark>S</mark>..K











H9001SPI0K Pneumatic Clamper

Without radial slots for multiple use only, with NBR seals

Clamping force by springs	4000	Ν
Clamping force with pneumatic assist	tance 10000	Ν
Repetitive accuracy	≤ 0.005 mm (.00019	?")
Pneumatic pressure for opening	6 bar (87 p	
Max. axial load / clamper	1000 kg (2,200 lb	s)

H 9001SPI0K.5 Pneumatic Clamper

Same as H 9001SPIOK but with higher clamping forceClamping force by springs8000 NPneumatic pressure for opening10 bar (145 psi)

H9001SPI4K Pneumatic Clamper

Same as H 9001SPIOK but with four radial slots for 90° indexing.

H9001SPI4K.5 Pneumatic Clamper

Same as H 9001SPIOK.5 but with four radial slots for 90° indexing.

H 9003SPI0K Pneumatic Integratable Clamper

Without radial slots for multiple use only, with NBR seals

Clamping force by springs		4000 N
Clamping force with pneumatic assi	istance	10000 N
Repetitive accuracy Pneumatic pressure for opening Max. axial load / clamper		5 mm (.00019") 6 bar (87 psi) 0 kg (2,200 lbs)

H 9003SPI0K.5 Pneumatic Integratable Clamper

Without radial slots for multiple use only, with NBR seals

Clamping force by springs Repetitive accuracy Pneumatic pressure for opening Max. axial load / clamper 8000 N ≤ 0.005 mm (.00019") 10 bar (145 psi) 1000 kg (2,200 lbs)

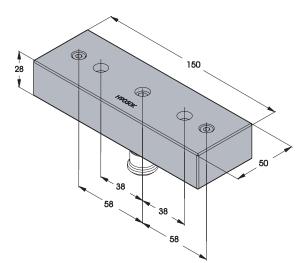
H 9003SPI4K Pneumatic Integratable Clamper

Same as H 9003SPI0K but with 4 radial slots for 90° indexing.

H 9003SPI4K5 Pneumatic Integratable Clamper

Same as H9003SPIOK.5 but with 4 radial slots for 90° indexing.

Clamper accessories



H9050K Alignment Gauge

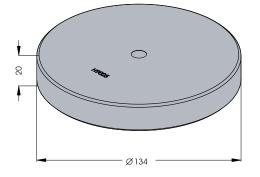
Used to align H9001xx4K and H9003xx4K clampers in X and Y direction.

Distance between center and dowel pin 58 mm (2.283')

H9050SK Alignment Gauge

Used to align H9001Sxx4K and H9003Sxx4K clampers in X and Y direction.

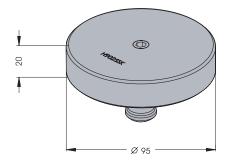
Distance between center and dowel pin 38 mm (1.496')

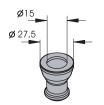


H9025K Cover

Cover with H 9032.1K clamping journal. Protects the seal and the clamping area of the H9001xxx and H9003xxx clampers while not used.

Outer Diameter Height 134 mm (5.28') 20 mm (0.79')





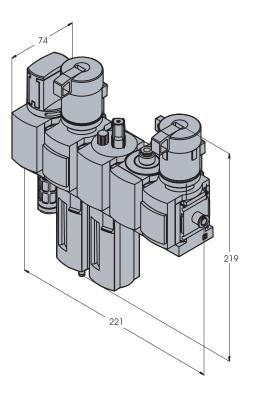
H9025SK Cover for compact clamper

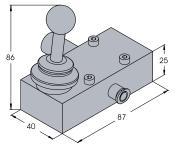
Cover for clamper series H900xSxxK., with clamping journal. Protects the seal and the clamping area of the compact clampers while not used.

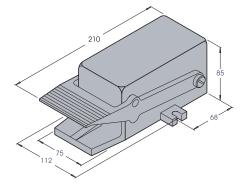
Outer Diameter Height 95 mm (3.74') 20 mm (0.79')

H9026K Sealing journal

with blind hole Ø15 (0.59') and thread M5 for removing from the clamper. Protects the clamping journal area while not in use.







H9060P Pneumatic service unit

Filter, dryer, oiler, pressure regulator unit with separate adjustment for clamping and blocking air.

H9061P Pneumatic control unit

Manual control unit for opening and closing of pneumatic clampers H9001Pxx and H9003Pxx. Max. input pressure 7 bar (100psi)

H9062P Foot switch

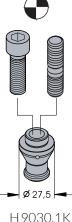
Manual foot control unit for opening and closing of pneumatic clampers H 9001P ...and H 9003P... Max. input pressure 7 bar (100psi)

H9070H Hydraulic unit (without picture)

Operates the hydraulic clamp H 9001Hxx and H 9003Hxx.Hydraulic pressure40 bar (580psi)Operating voltage230V/400W

Centering, compensating and clamping journals

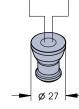
The screwing of the centering, compensating and clamping journals of the H 903x1K series can be done both, from above (with M12 screw) or from below (with M12 stud screw).





Ø 29

H9031.1K



H9032.1K



Screw connection from below (with stud screw)



above (with screw M12)

H9030.1K Centering Journal

Clamping and centering journal (X-, Y-positioning). One required per set-up. Includes one M12x30 DIN912 screw (strength class 10.9) and one M12x25 DIN939 stud screw (strength class 10.9).

H9031.1K Compensating Journal (two-parts)

Clamping and locating journal used for radial alignment when two or more clampers are used for one fixture. One required per multiple clamper fixture. Includes one M12x30 DIN912 screw (strength class 10.9) and one M12x25 DIN939 stud screw (strength class 10.9).

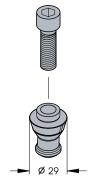
H9032.1K Clamping Journal

Clamping journal without alignment. Used for clamping when three or more clampers are used for one fixture. Required for the third and additional clampers. Includes one M12x30 screw (strength class 10.9) and one M12x25 (DIN938) stud screw (strength class 10.9)

H9031.4K Compensating Journal (one-piece)

Low cost clamping and locating journal (positioning in one direction). Screwing only from above.

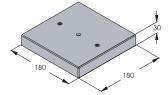
Includes one M12x30 DIN912 screw (strength class 10.9)

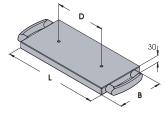


Note

The cylindrical centering journals H9030, H9030.1, the compensation journals H9031, H9031.1 and the clamping iournals H9032. H9032.1 for clampers of the H9001xxand H9003xx series with cylindrical clamping element are still available.

Pallets Material G-ALU25





H9.1818K Pallet

Aluminum pallet including one H 9030.1K journal and two pins. For pneumatic single clamper base.

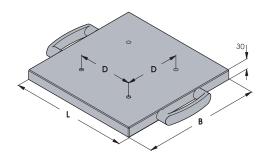
Dimensions (L x B) Parallelism Weight 180 x 180 mm (7.09x7.09') 0.1 mm (0.004') about 3 kg

H9.3818.20K Pallet

Aluminum pallet including one H 9030.1K and one H 9031.1K journal. Suitable for pneumatic clamps.

Dimension (L x B) 380 x 180 mm (14.96x7.09') Journal centerline distance (D) 200 mm (7.874')

Parallelism Weight 0.1 mm (0.004') about 6 kg



H9.3838.20K Pallet

Aluminum pallet including one H 9030.1K, one H 9031.1K and
two H 9032.1K journals. Suitable for pneumatic clamps.Dimensions (L x B)380 x 380 mm (14.96x14.96')
Journal centerline distance (D)Parallelism0.1 mm (0.004')
about 13 kg

Self centering vice


The Self Centering Vice is a cost-effective and all-purpose workpiece clamping solution for five side machining. The Zero-Point Clamping System 9000 used as base warrants always the same reference point. This is an absolute need for automatic loading.

The 80 (3.15') mm wide reverse jaws and grip-strips already allow many clamping variations. For special clamping jobs it is possible to mount 125 mm (4.92') wide reverse jaws, as well as prism or raw jaws.

Features

- Centering accuracy 0,020 mm
- Clamping force up to 16000 N
- Clamping area 0 214 mm (0 8.42') with universal jaws
- Reverse jaws allow a wide clamping area
- Dual clamping with twinload jaw









H9.1613ZSK Self Centering Vice

Precise self centering vice with grinded reverse jaws H9.GB80P and grip-strips, assembled on a pallet for single clamping use. Incl. Centering Journal H 9030.1K.

Jaw width		80 mm (3.15')
Clamping area (Reverse jaw)	0-2	190 mm (0-7.48')
Centering accuracy	0,0	15 mm (0.0006)'
Clamping force (at 80 Nm tension for	rce)	16000 N
Total length		246 mm (9.69')
Clamping slide width		80 mm (3.15')
Bed length		230 mm (9.05')
Weight		approx. 9 kg

1 6 53

H9.PB80 Prism Jaw

Prism reverse jaw with two 110° Prisms and one 3x3mm (0.118x0.118[']) clamping rest area surface.

Clamping range (small prism)	ø11-30 (0.43-1.18')
(large prism)	ø28-78 mm (1.1-3.1')
Clamping range (3x3 mm face)	6,5-130 mm (0.26x5.12')
Jaw width	80 mm (3.15')

H9.HK-SK12 Hand Crank

for H 9.1613ZSK Self Centering Vice


Additional accessories and clamping jaws are available upon request.




H9.1613ZSK equipped with prism jaw



H9.1613ZSK equipped with reverse jaws



Examples customer solutions



Our Clamping Systems

Overview

Clamping System	4000	5000	8000	9000	μ-Prisfix
Use for	Workpiece clamping and palletizing for wire EDM	Electrode/workpiece clamping and palletizing	Workpiece and fixture palletizing	Workpiece and fixture palletizing	Micro clamping system for high precision part manufacturing
Wire EDM	x				x
Sinking EDM		x	x	x	x
Micro manufacturing		х			x
Chipping		х	х	x	x
Laser machines		х	х	x	x
Mounting		x	x	x	x
Measurement technique		x	x		x
Repetitive accuracy	≤ 0.002 mm ≤ 0.00008"	≤ 0.002 mm ≤ 0.00008"	≤ 0.002 mm ≤ 0.00008"	≤ 0.005 mm ≤ 0.0002"	≤ 0.0001mm ≤ 0.000004"
Max. workpiece weight	150 kg	100 kg	300 kg	1000 kg / chuck	
Clamping force		18.000 N	60.000 N	30.000 N / chuck	500 N
Automatic changable with handling units	x	x	x	x	x

Detailled information you can find in our catalogues and on our homepage **www.carlhirschmann.de**. For questions and detailled advice please contact our sales staff.

Download area:





the **precision** benchmark





HEADQUARTER

Carl Hirschmann GmbH Kirchentannenstraße 9 78737 Fluorn-Winzeln Germany

T +49 7402 183-0

F +49 7402 183-10

E info@carlhirschmann.de

USA

Carl Hirschmann, Inc. 165 East Commerce Drive Ste 104 Schaumburg, IL 60173 USA

T +1 847 468 9700 F +1 847 468 9701 E info@carlhirschmann.us

CHINA

Carl Hirschmann Room C528, Block 180, South Chang Jiang Road Bao Shan District, Shanghai P.R. CHINA 200433

T +86 139 16 13 58 45 E info@carlhirschmann.com.cn

carlhirschmann.de